

Haven for Hope The Bexar County Model

A National Model for Homeless Response

Scott Ackerson, LMSW



Haven's Unique Approach

A Community Designed with Dignity on a Scale that Matters

Haven for HOpe.

The Haven for Hope Model

- Comprehensive services on a 22-acre campus
- Collaborative partnerships City, county,
 SAPD, SAFD, University Health System,
 local universities, nonprofits and more
- Services address root causes of homelessness—no band-aid approach
- Dignity and respect for Members and Guests
- Recovery oriented & Trauma informed
- Spiritual Services
- Peers on Staff
- Significant role of volunteers





Haven's Options for Clients



Transformation Campus Our Residential Program (900 clients on average)

- Average stay of 4 months
- Dorm style residential living
- Substance Abuse & Mental Health in Patient program run by CHCS & Sober Living Run by Pay it Forward
- Clients need ID
- Clients must have 9 months of residency in Bexar County
- Clients must be sober
- Clients develop a housing & income plan and are connected to all services needed through the Transformation Center
- Children & families reside here



CourtyardOur Low Barrier Shelter

(650 clients on average)

- Average stay of 2 months but clients can stay as long as needed
- Everyone sleeps indoors year-round on mats with exception of a group of men and women in programming who have assigned bunk beds
- Clients do not need ID
- Clients do not need to provide local residency
- Connected to housing, employment & all services needed through the Resource Center
- Clients do not have to be sober
- No minors allowed



Partners are the Key to Our Comprehensive Services



- Skills Development
- Benefits Enrollment
- Outreach
- Kennel for dogs/Cattery
- Continuing education
- School registration
- Veteran Programming
- Jail Outreach Program
- Housing Liaisons


- Clinical Case Management/Counseling
- Case Management
- Job Placement
- Never Turn a Family Away!
- Fitness Center
- Mailroom
- Spiritual Services
- · Hair Care Haven for HOpe

- Daily Meals SA Food Bank & Vision Care I Care SA St. Vinny's Bistro
- Housing
- ID recovery St. Mary's Law Students & CAM
- Mental health care CHCS
- Comprehensive medical care – Centro Med
- Dental care SA Christian **Dental Clinic**

- Addiction recovery CHCS
- Child Care YMCA
- Sober Living Pay it Forward
- Outreach
- Youth Services THRIVE
- Homeless Prevention Services - Rental/Utility Assistance



Haven's Integration into Community Systems



SARAH/Continuum of Care

Haven is Homeless Management Information System (HMIS) Lead Agency More than 50% of coordinated entry enrollments come through Haven





Evidenced-Based & Best Practices at Haven

- Community Wide Assessment Services Prioritization Decision Assistance Tool (VI- SPDAT)
- Recovery Oriented Services
- Person Center Planning
- Collective Impact Model
- Co-Located Service Delivery
- Peer Support Services
- Trauma Informed Care

6 GUIDING PRINCIPLES TO A TRAUMA-INFORMED APPROACH

The CDC's Office of Public Health Preparedness and Response (OPHPR), in collaboration with SAMHSA's National Center for Trauma-Informed Care (NCTIC), developed and led a new training for OPHPR employees about the role of trauma-informed care during public health emergencies. The training aimed to increase responder awareness of the impact that trauma can have in the communities where they work. Participants learned SAMHSA'S six principles that guide a trauma-informed approach, including:



Trauma's Connection to Homelessness

- Adverse Childhood Experiences (ACEs)
 - Household Dysfunction
 - Mental Illness
 - Incarcerated Relative
 - Substance Abuse
 - Divorce
 - Domestic Violence
 - Homelessness
 - Abuse & Neglect
- Effects of Trauma
 - Emotional
 - Physical
 - Cognitive
 - Behavioral
 - Social/Interpersonal
 - Developmental

54%

Of those experiencing homelessness had four or more adverse childhood experiences

(The Lancet Public Health)





It's not...

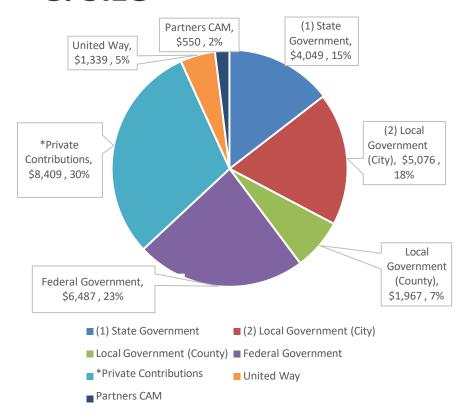
what is wrong with you & let's fix you lt's....

what happened to you & how can we help you?





Haven's Organizational Budget & Size



Haven has 300+ staff members to ensure the campus is operational 24/7, 365 days a year.

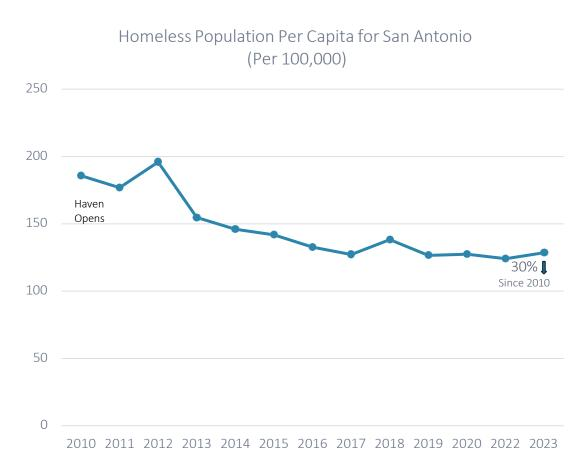
Haven's average budget is \$28M.

Funding breakdown is on average 60% government funding and 40% private funds. NOTE: FY23 includes over \$5M in additional federal funding due to the pandemic



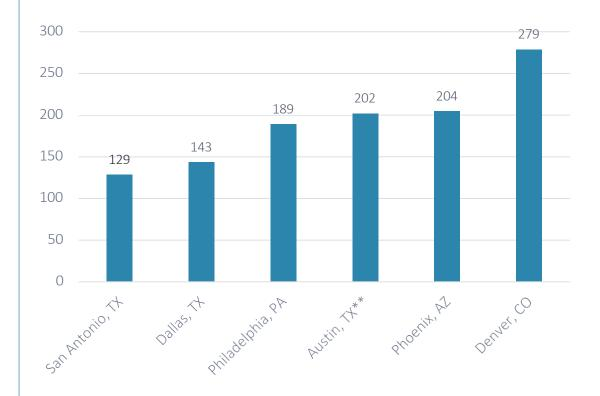
Haven's Impact on Homelessness

Impact on Homelessness in San Antonio



Source Data: HUD Point in Time Count for SA/Bexar Co & UN World Population

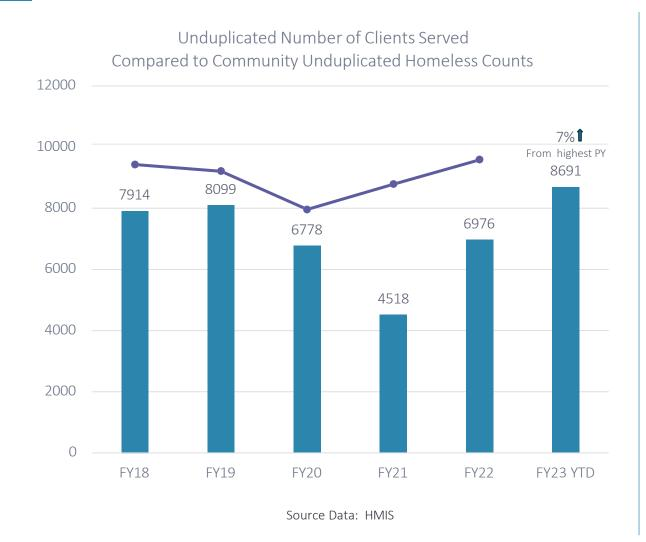
Homeless Per Capita Per 100,000 Citizens (Cities Comparable to SA in Population)



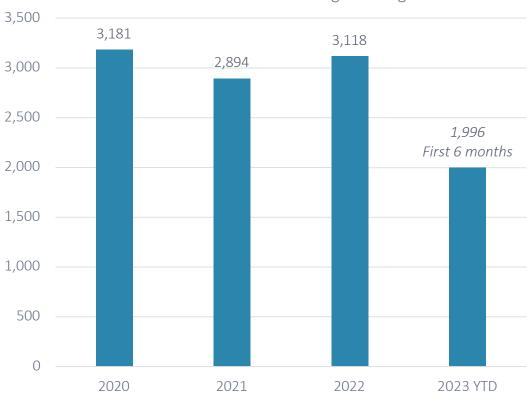
Source Data: US Census Bureau Population Estimates (7/2022) & HUD PIT Count Data (2023)



Impact on Homelessness in San Antonio







Source Data: HMIS Haven Unduplicated Counts & HUD System Performance Measures



Haven's Economic Impact on San Antonio

- Annual Savings of \$148M in benefits from reduced homelessness including:
 - \$2.4M in cost avoidance for public intoxication diversion to detox on campus
 - \$1.8M in cost avoidance to San Antonio Fire Department/EMS and County hospital ER visits due to treatment by Haven's Acute Care Station
 - \$1.1M in diversion from emergency rooms for those with mental illness

Haven for Hope.

RETURN ON INVESTMENT TO THE SAN ANTONIO COMMUNITY FOR EVERY \$1 SPENT

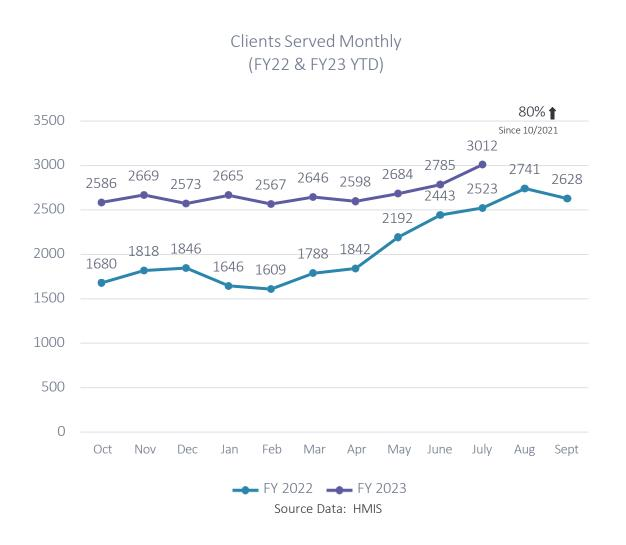
\$5.6B

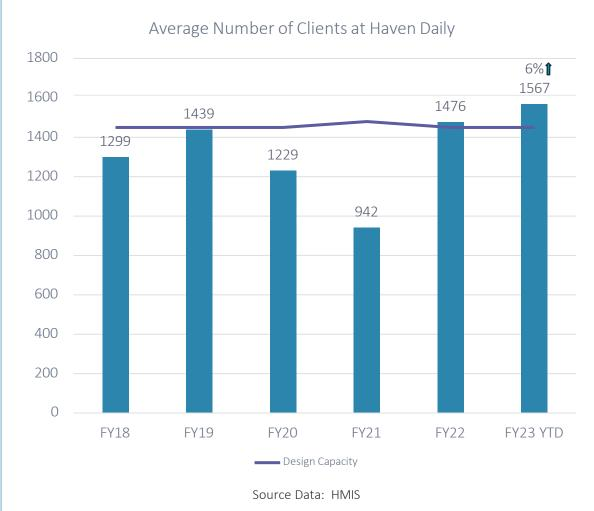
IN NET BENEFIT TO SAN ANTONIO FROM INCEPTION THROUGH 2019

- From Inception through 2019 \$5.6 Billion in net benefit to the San Antonio community including:
 - \$1.9B in reduced housing, medical care and other services due to placement by Haven in housing
 - \$433M contributed through employment
 - \$142M in reduced criminal activity due to housing stability
 - \$89M in benefits related to school stability

Source Data: Steve Nivin Cost-Benefit Analysis of Haven for Hope (2023)

Upward Trend of Homelessness & Haven's Response

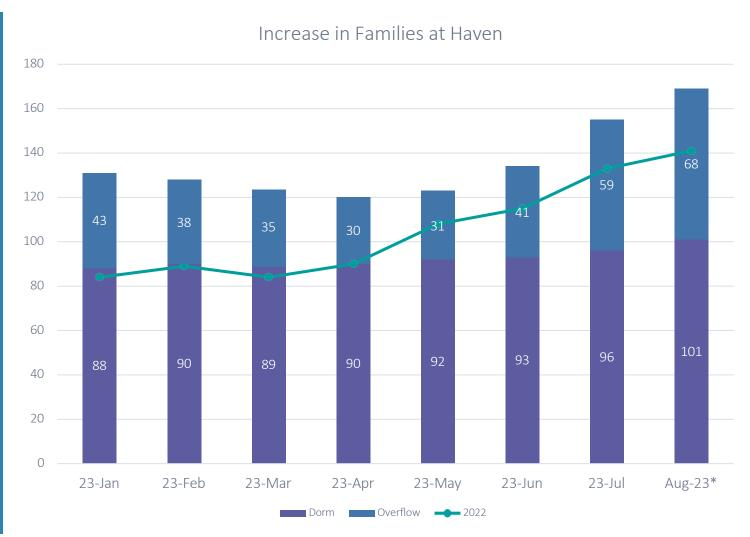






Upward Trend of Homelessness – Family Homelessness

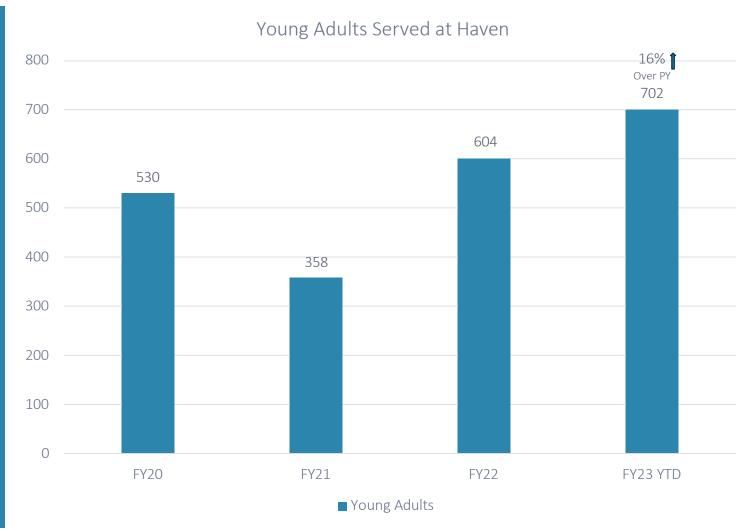
- 2023 Local Point in Time count indicated a 60% increase in family homelessness since 2021.
- Haven has experienced a 100% increase in families in the past 18 months.
- In response Haven has:
 - Continued to accept families, never turning a family away at an additional cost of
 - Expanded childcare options with YMCA to add drop in care
 - Provided lockers for storage of items for families in overflow
 - Added new dorm space for parents who have adult children with disabilities
- Haven is currently working on a longterm strategy to address family capacity on campus.





Upward Trend of Homelessness – Youth Homelessness

- Haven has experienced an 32% increase in young adults in the past 3 years.
- In response Haven has developed:
 - An entirely new specialty program to support young adults including case management
 - Carved out a dorm wing with 28 beds and 24 dedicated courtyard beds for young adults. Both areas have private restrooms, showers and lounge area.
 - Build formal partnerships with SAMM, SA Youth, THRIVE to add to existing partnerships with THRIVE to provide case management, counseling and high school classes and more.
- Haven is currently working on a long-term strategy to address young adult capacity on campus.

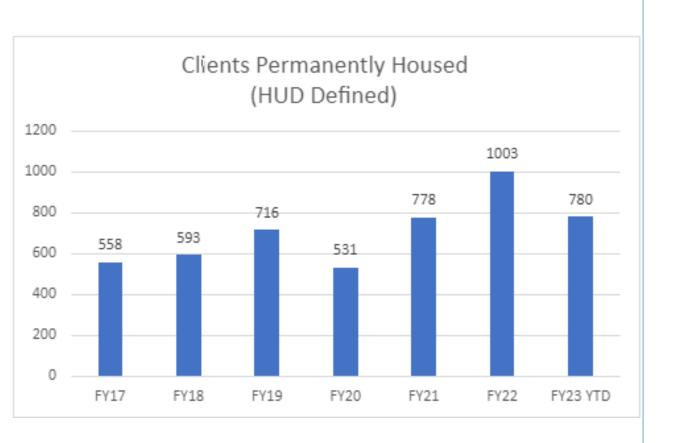




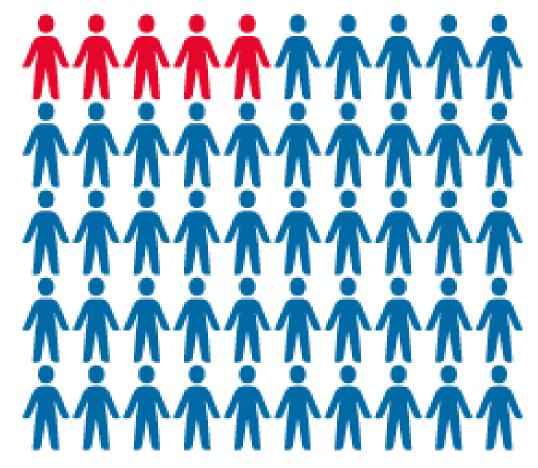


Haven's Impact on Individuals

Haven for Hope – Data that Matters



92% Client Housing Retention At 1 Year Mark





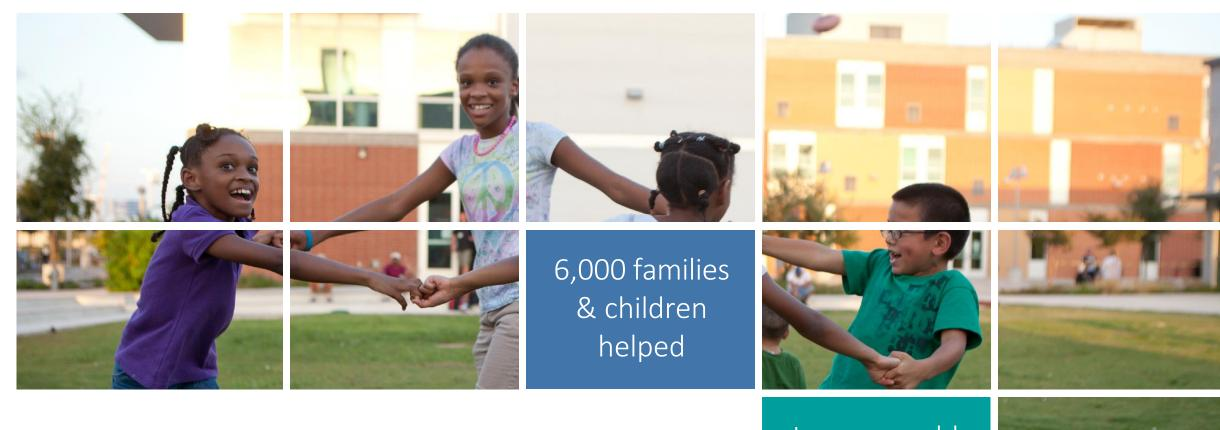
Client Success

Number of unduplicated clients who exited campus to permanent housing, positive exit as defined by HUD or higher levels of residential care

(Inception through Feb 2023)

17,843





43,967 Clients Served Since Opening

Immeasurable
Impact on
Individuals &
Our
Community



