

Special Committee on Economic Recovery

Office of Recovery Overview 12/8/20



Federal COVID-19 Funds

\$14.2 Billion for Kansas total

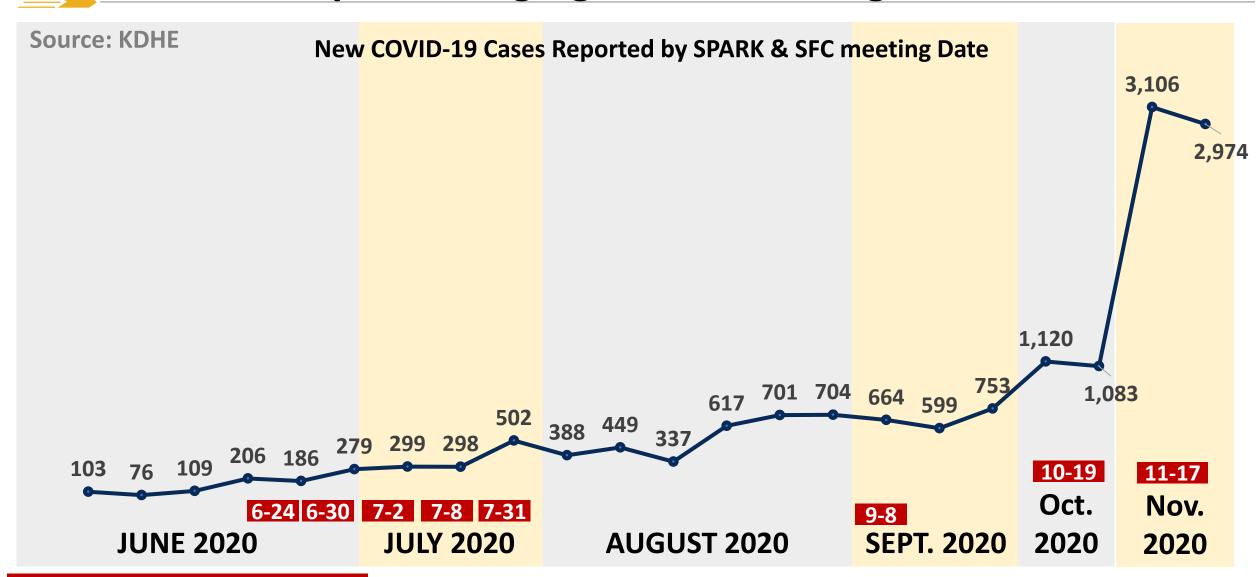


Coronavirus Relief Fund (CRF): Recovery Office Responsibility

	Allocation Amounts	Status
Johnson County	\$116,311,034	Received directly from Fed.
Sedgwick County	\$99,636,917	Received directly from Fed.
State	\$1,034,052,049	State's discretion to spend/distribute
Total	\$1,250,000,000	



The landscape: Changing caseload and guidance





The resources: 3 rounds to balance flexibility and compliance

\$1.034 B

Total Available

Reserve Fund \$75 M

Round 3: \$215 M COVID-19 testing, child supervision, housing stability

Round 2: \$314 M
Public health, Education,
Eco-Devo, Connectivity

Reimburse.

Consulting Up to \$5 M
Services

Recovery \$2 M
Office

State Agency

\$23 M

Round 1: \$400 M
Counties

- More than 25 meetings have been held since June to develop these recommendations
- Thank you!

Overview of Each Funding Round Priorities

	1st ROUND:	2 nd ROUND	3 rd ROUND:	Reserve Funds:
DISTRIBUTED:	July	August	Sept - December	Oct. – Dec.
RECIPIENTS:	Local Govts.	Public/Private entities	Public/Private entities	Public/Private entities
AMOUNT:	\$400 M	\$314 M	\$215M	\$75M
Basis of Award and Benefit:	88% Population + 12% Impact	SPARK & SFC allocation to priorities	SPARK & SFC allocation to priorities	N/A
	Localized solutions to serve each county's unique needs	Statewide investments: education, connectivity, economic development & public health goals	Statewide investments: public health, essential needs, business resiliency & workforce support	Modrid E or 5



Counties Administer

Round 1: 105 Counties

Agencies Administer

Recovery Office

compliance, coordination



Round 2: 23 Statewide Programs

Agencies Administer



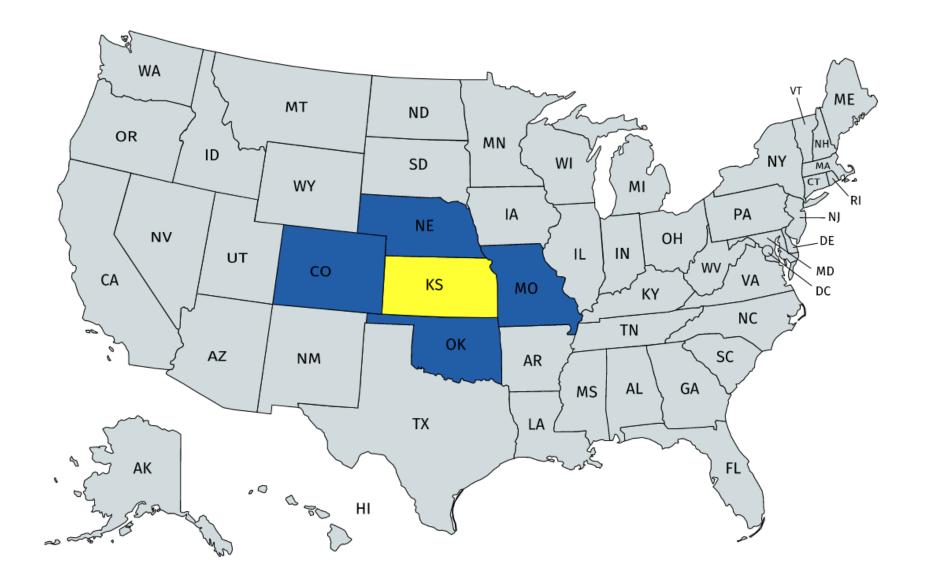
Round 3: 3 Statewide Programs 6 direct allocations

Complete

- Underway
- Not needed
- Initial invest.
 complete;
 additional
 (recouped) funds
 now underway



How does Kansas process compare to our neighbors?



Our neighbors' processes

1-time/Fixed Priorities:

Colorado: Governor consulted legislative leadership and announced priorities via letter to State's General Assembly in May

Nebraska: Governor announced investment priorities in May and that accounting firm Deloitte Touche had been hired to oversee the spending

Ongoing Prioritization:

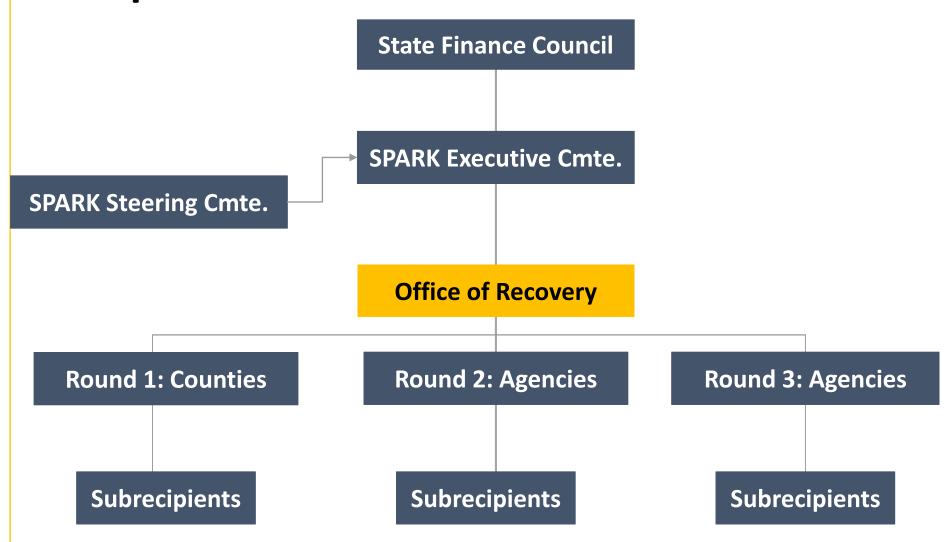
Missouri: Governor created a working group of government and legislative officials to serve as advisory body

Oklahoma: Governor established CARES FORWARD team of Cabinet Secretaries and public employees to oversee process. Legislature requires daily online reports of expenditures

No business or community leaders involved in the processes



Our process



SPARK Executive Committee

NAME	TITLE & ORGANIZATION	LOCATION
Tom Bell	President and CEO, Kansas Hospital Association	Topeka
Lyle Butler, Chair	President & CEO, Manhattan Area Chamber of Commerce (retired)	Manhattan
Senator Jim Denning	Vice President, Discover Vision Centers	Overland Park
Jill Docking	Senior Vice President, The Docking Group – Baird Financial	Wichita
Alise Martiny	Business Manager, Greater KC Building and Trades Council	Shawnee

SPARK Steering Committee

NAME	TITLE & ORGANIZATION	LOCATION
Tom Gentile	CEO Spirit AeroSystems	Wichita
Natalie Haag	Attorney, Capitol Federal Savings	Topeka
David Harwood	Senior VP, Terracon Consultants & Chair, KANSASWorks State Board	Olathe
Senator Tom Hawk	Ranking Minority Member, Senate Ways and Means Committee	Manhattan
Representative Dan Hawkins	House Majority Leader	Wichita
Edward Honesty, Jr	President & Chief Operating Officer, Best Harvest Bakeries	Kansas City
Chuck Mageral	Proprietor, Free State Brewing Company	Lawrence
David McCarty	Owner, McCarty Family Farms	Colby
Senator Carolyn McGinn	Chair, Senate Ways and Means Committee	Sedgwick
Shelia Nelson-Stout	President and CEO, OCCK, Inc	Salina
Neelima Parasker	President & CEO, SnapIT Solutions	Overland Park
Jim Robinson	Partner, Hite Fanning & Honeyman	Wichita
Secretary David Toland	Department of Commerce	Topeka
Representative Troy Waymaster	Chair, House Appropriations Committee	Bunker Hill
Representative Kathy Wolfe-Moore	Ranking Minority Member, House Appropriations Committee	Kansas City

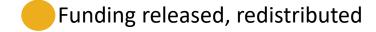
Input & flexibility to respond to evolving needs drove our process

\$25M in reserve released for \$215M for essential needs **Eviction Prevention** \$314M for **Remote Learning COVID-19 Testing** \$50M in reserve **Public Health** \$38.5 M **Additional Priorities** released for Connectivity recouped and \$400M to Counties \$75M in Reserve testing, small **Economic Develop.** redistributed **Funds business** grants for Local Needs **Education** OCTOBER **NOVEMBER SEPTEMBER AUGUST** JUNE JULY

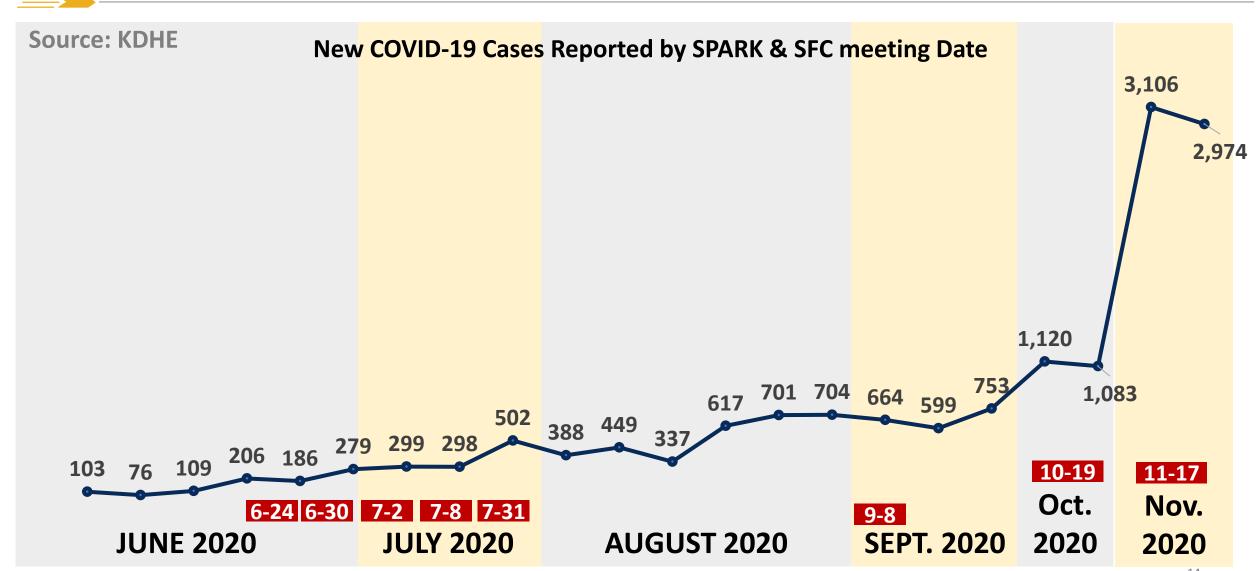








Evolving needs require flexible, adaptable process





Coronavirus Relief Fund (CRF): Recovery Office Responsibility

	Allocation Amounts	Status
Johnson County	\$116,311,034	Received directly from Fed.
Sedgwick County	\$99,636,917	Received directly from Fed.
State	\$1,034,052,049	State's discretion to spend/distribute
Total	\$1,250,000,000	



County funding formula overview: \$400M Total Distributed





 All counties receive their portions of funds based on population.



\$194 per person in each county

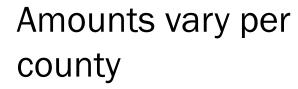
(Same as Johnson & Sedgwick received directly)



All counties evaluated.

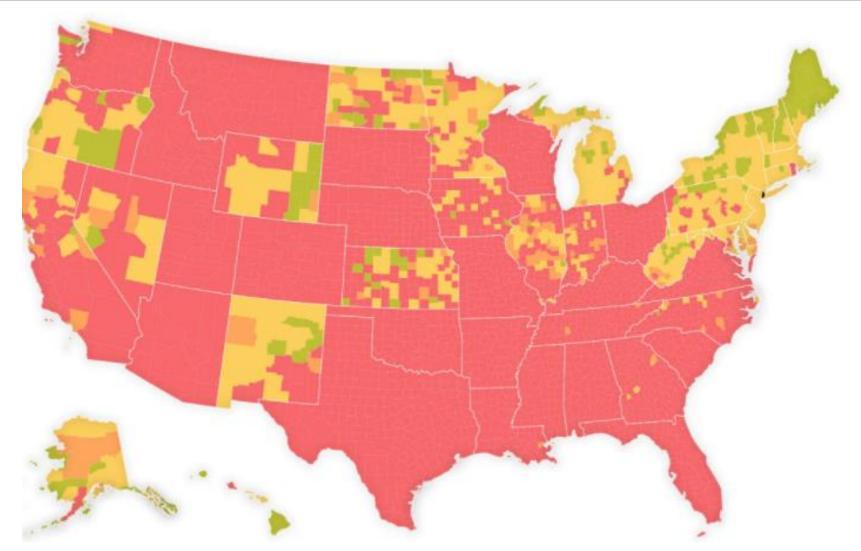


- Shares determined by COVID
 & unemployment rates
- Counties with higher-thanaverage rates receive more funds



(Johnson & Sedgwick received impact funds)

Tailored approach was fitting for Kansas' variance of needs



Sources: Harvard Global Health Institute; State Governments, July 2020 Data.



Breakdown of counties planned investments

Based on October 2020 Spending Report

	Dollars	% of Total
Municipalities	\$57 M	14%
Small Business & Nonprofits	\$63 M	16%
Broadband & Tech	\$2 M	0.5%
County Operations	\$125 M	32%
Economic & Workforce Develop.	\$9 M	2%
Essential Community Services	\$7 M	2%
Higher Education	\$14 M	3%
K-12	\$78 M	20%
Public Health/Healthcare Providers & Services	\$35 M	9%
Other	\$9 M	2%

Counties tailored their investments to their needs, priorities

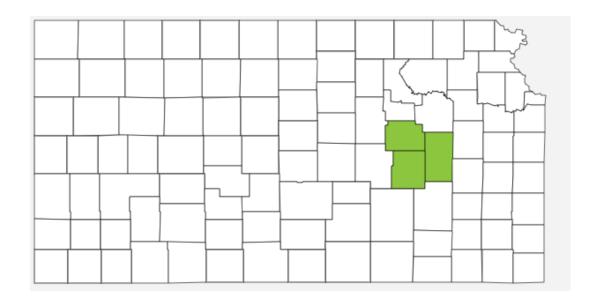
	Butler \$13.8 M	McPherson \$6 M
Municipalities	14%	19%
Small Business & Nonprofits	7%	9%
Broadband & Tech	2%	0%
County Operations	35%	13%
Essential Community Services	3%	3%
Higher Education	1%	13%
K-12	35%	35%
Public Health/Healthcare Providers & Services	3%	8%

Spending Report



Great example of Regional Partnerships

- Chase, Lyon and Morris
 are using their CRF dollars
 to upgrade the radio
 system for the area
- Will improve emergency response
- Cell phone coverage can be spotty in Flint Hills, radio system is critical need





ROUND 2:

\$314 M for Statewide Needs in Public Health, Education, Economic Development & Connectivity

Round 2: Investment Overview

Public Health - \$101 M Total

- Contact Tracing ✓
- Cars for Nurses ✓
- Lab Capacity
- Statewide Courier (N/A)
- Business PPE Program ✓
- Emergency Operation Centers ✓
- Testing Instruments
- Mobile Collection√
- Support for Nursing Homes ✓
- Support for Local Health Departments
- Community Based Services ✓
- Mental Health Grants
- Worker Health Fund

Economic Development - \$78 M Total

- IT & Job Placement ✓
- PPE Manufacturing ✓
- Small Business Grants +
- Securing Local Food Systems +

Connectivity- \$60 M Total

- Broadband infrastructure ✓
- Provider Partnership Support ✓

Education- \$75 M Total

- Support for Public Universities & Community Colleges ✓
- Technology for Families ✓
- ECE Health Fund ✓
- ECE Health Consultant Network



ROUND 3:

\$290 M for Statewide Needs in Public Health, Business Resiliency & Essential Needs

Round 3 Investment Overview

3 Big Programs

Minimum investments for top priorities

Additional priorities

Reserve Fund

Public Health

COVID-19 Testing

> \$53 M

\$10M KDEM/FEMA \$10 M PPE Adult Homes \$2M for VA & Corrections testing

\$30 M

SFC released reserve Oct. 29

Essential Needs & Services

Housing Stability

\$35 M

\$30M COOP \$30M KDOL

\$25 M

SFC released reserve Nov. 13

Biz Resiliency & Workforce Support

Child Supervision

\$40 M

\$5M HIRE Fund
Small Business Grants

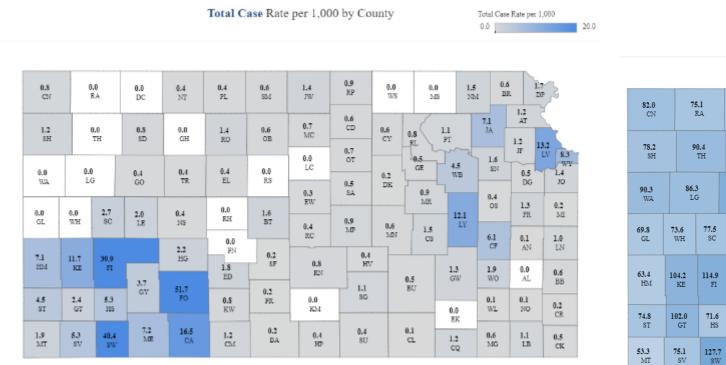
\$20 M

SFC released reserve Oct. 29

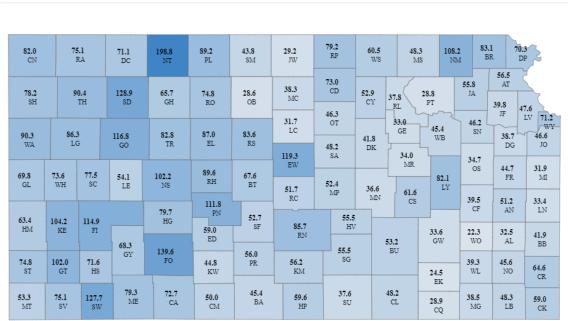




Be flexible/responsive: Needs can shift quickly



COVID-19 Case Rates at 1st SPARK Meeting June 2, 2020



Total Case Rate per 1,000 by County

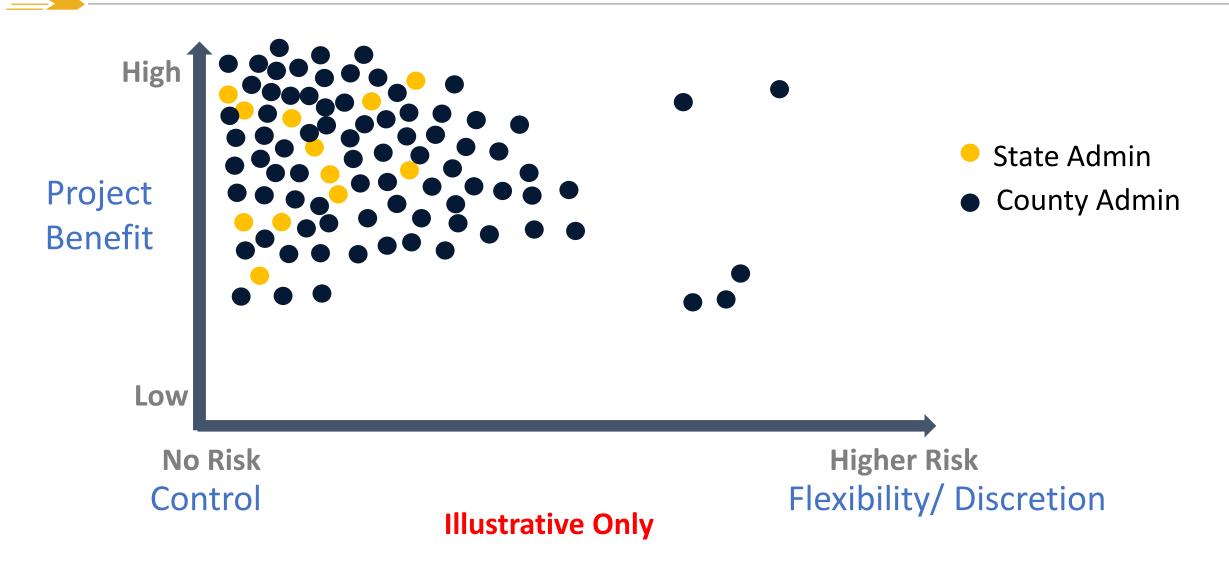
Total Case Rate per 1,000

Current COVID-19 Case Rates
December 3, 2020

Ex: Allowing counties to tailor investments to their needs & adjust along the way



Benefit, risk & guidance



Kansas has a strong oversight process

	Approved Allocation	Projects & Programs Shaped by	Monitors for Compliance	Risk Mitigation
Round 1: Counties	SFC & SPARK	Counties & Local taskforces	Office of Recovery	County Resolution
Rounds 2 & 3 State Agencies	SFC & SPARK	SFC & SPARK	Office of Recovery	State Agency MOA

- Keep in mind that compliance is a moving target.
 - U.S. Treasury has sent updated guidance frequently





Be open to new strategies and partnerships

Don't spend just "to spend"

Ex: Statewide Courier









SFC approval of flexibility allows us to manage dynamic process among round 2 programs (Oct. 29)

Recoup & Redistribution efforts:

\$2.56 M from KDHE's Worker Health Fund



150 Ventilators (KDEM)

\$2.77 M from KDADS Community Based Assist.



Securing Local Food Systems

\$4.77 M from KDADs (Long-term care support*) & \$500 K from KDHE Courier



Mental Health Grants

^{*} Using recouped round 3 funds to provide long-term care facilities more PPE


Round 3 Recoupment Summary (Nov. 20)

	Kansas Eviction Prevention Program	Remote Learning for School- Age Children Program	
Initial Allocation:	\$35 M	\$40 M	
Recoup Rec:	\$15 M	\$23.5 M	\$38.5 M for
			Redistribution

SFC Approved Redistribution Allocations on Nov. 20

	Public Health Response	Business Resiliency & Workforce Support
Total Allocation:	\$18.5 M	\$20 M
Key Components:	Local Health Dept. Support Vaccine Admin/Distribution Hospital Surge Platform Nursing Home PPE Safety Net Clinics	Restaurant & Bars Movie Theaters Large Venues PPE Manufacturing Private Colleges
Admin by:	KDHE, KDADS & KDEM	Commerce

Process underway on all these programs.



Overall Investment Summary – Based on October Spending Report

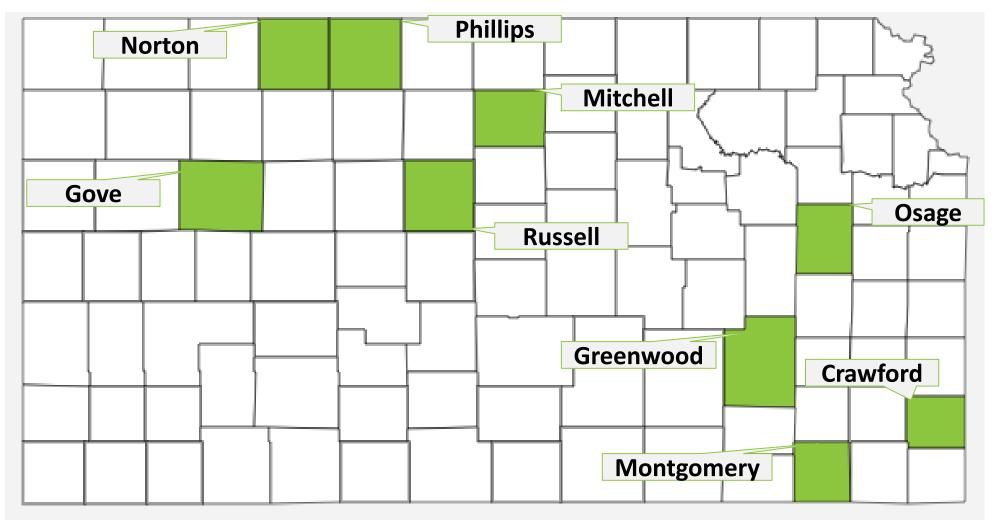
_		
_		

Round	Initial Invest.	Adjustment(s)	Awarded/ Pending Payment	Unawarded	Paid to Kansans or for Services
1. Counties	\$400 M	N/A	\$224 M	N/A	\$176 M
2. State Agencies	\$314 M \$101 M to Public Health \$78 M to Eco Devo \$60 M to Connectivity \$75 M to Education	+ \$20 M (R3 Reserve) + \$38.5 M (R3 Recoup)	\$76 M	\$43.5 M*	\$253 M
3. State Agencies & Nonprofits	\$290 M \$53 M to COVID-19 Testing \$35 M to Eviction Prevent. \$40 M to Child Supervision \$87 M in Direct Allocations \$75 M in Reserve Funds	- \$20 M (R3 Reserve) - \$38.5 M (R3 Recoup)	\$202.5 M	\$18 M	\$11 M

^{*} This includes the \$38.5 SFC approved on Nov. 20.



Counties with less than 15% remaining to spend in November & December



Ongoing support for counties

- Webinars held to provide ideas and suggestions following Nov. 10 reports
- Additional webinars will be held in December
- Memo issued to provide clarity on supply chain disruptions
- Office of Recovery offers suggestions for how counties can use all their funds, but also encouraging counties to send funds they will not be able to use back so they can be redistributed where most needed



Next Steps

- County Spending Reports due Dec. 10
- State Agencies Spending Reports due Dec. 14
- Office of Recovery reviews redistribution with SFC Mid/late December

Remaining Timelines & Milestones: Counties

Dec. 30 Jan - March March 17 Dec. 10 Dec. 11-17 Dec. 17-30 **June 15** Reasonable **Spending RO** evaluates **Ongoing RO Final Reports** ongoing Pay audit/ "voluntary" delivery & consulting Reports Due reports, develops **Support, Audits** Due distribution recommendations fees recoupment deadline

Remaining Timelines & Milestones: State Agencies & Nonprofits



RO evaluates reports, makes recoup/redistribute recs to SFC

Dec. 15-18

Dec. 15 -22

SFC approves final redistribution

deadline

Dec. 30

Reasonable delivery & distribution

March 17

Final reports for agencies, nonprofits

Oct. 12

Final State Report Due

Office of Recovery Responsibilities & Timeline

December 2020

- Managing & Support for Counties & Programs
- Ongoing recoup/Redistribution recommendations
- Update to SPARK
- SFC Meeting

January 2021

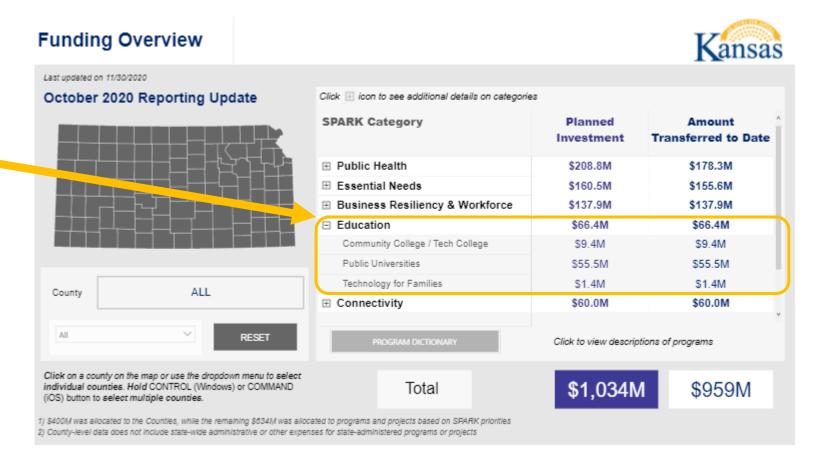
- Monitoring final county expenses
- Recouping unused funds

Jan. - Oct. 2021

- Ongoing reporting
- State reconciliation
- Ongoing reporting to U.S.
 Treasury

Track investments at covid.ks.gov/covid-data/

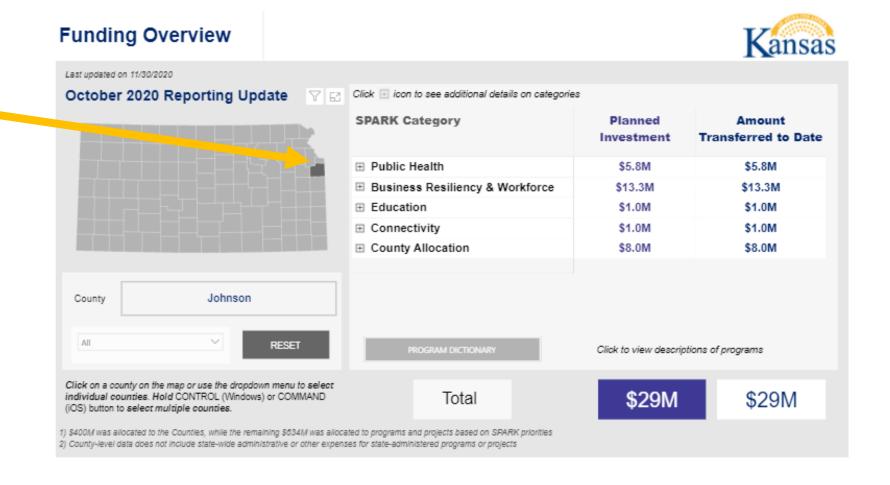
 Click on + to see more in each category



You can drill down to learn more about county spend

1. Click on a County to view how much it has received

It includes the amount the county received directly and other funds businesses/Kansans from that county received from CRF



Dashboard will provide multi-county views

- 1. Click on county
- Hold Control
 (Windows) or
 Command (iOS) to
 click on more
 counties

