

Overview

Claims by County

Initial Claims

Continued Claims

**Trust Fund** 

Contributions

Unemployment Insurance Weekly Review						
Regular Program	This Week	Last Week	Year Ago Percent Change		Change	
	May 16, 2020	May 09, 2020	May 18, 2019	Over-the- Week	Over-the- Year	
Initial Claims	11,447	13,002	1,450	-12.0%	689.4%	
Call Center	2,265	3,178	959	-28.7%	136.2%	
Internet	9,182	9,824	491	-6.5%	1770.1%	
Continued Claims	107,151	115,536	8,036	-7.3%	1233.4%	
Total Payments	\$223,336,649	\$111,089,999	\$2,314,741	101.0%	9548.5%	
Regular Unemployment Payments	\$34,378,057	\$38,069,462	\$2,314,741	-9.7%	1385.2%	
Federal Pandemic Unemployment Payments	\$188,958,592	\$73,020,537	N/A	158.8%	N/A	
Weeks Compensated	102,097	111,839	6,158	-8.7%	1558.0%	
Final Payments	245	241	267	1.7%	-8.2%	
Individuals Receiving Payments	88,136	93,888	5,838	-6.1%	1409.7%	
Average Weekly Benefit Amount	\$336.72	\$340.40	\$375.89	-1.1%	-10.4%	
U.I. Trust Fund Balance (Millions)	\$925.6	\$957.5	\$952.7	-3.3%	-2.8%	

Weekly Review Archive

Kansas Labor Information Center



Overview

Claims by County

**Initial Claims** 

**Continued Claims** 

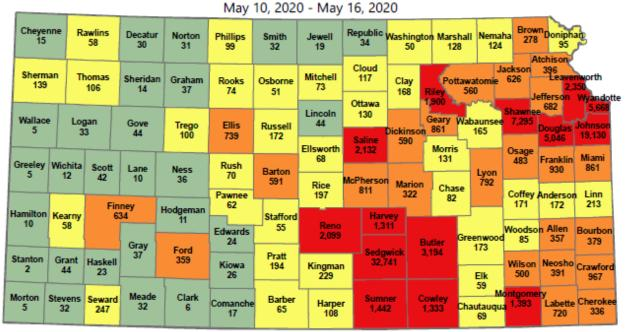
**Trust Fund** 

**Contributions** 

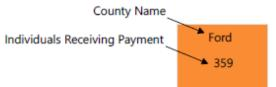
#### Claims by County Unique\* Individual Claimants Receiving Payment, by County of Residence











<sup>\*</sup>Data represents the number of individual claimants living in Kansas receiving regular UI payment, including those on workshare.

Claimants residing outside of Kansas are not included.

Created: 05/19/20



#### Overview

Claims by County

**Initial Claims** 

**Continued Claims** 

**Trust Fund** 

Contributions

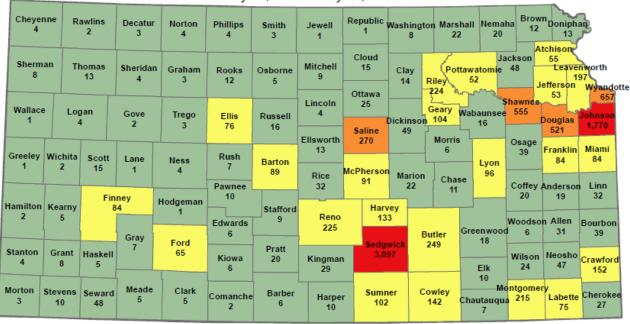
#### Claims by County





#### Initial Claims Filed, by County of Residence

May 10, 2020 - May 16, 2020





\*Data represents the number of initial claims for claimants living in Kansas, including those on workshare. Claimants residing outside of Kansas are not included.



Created: 05/19/20



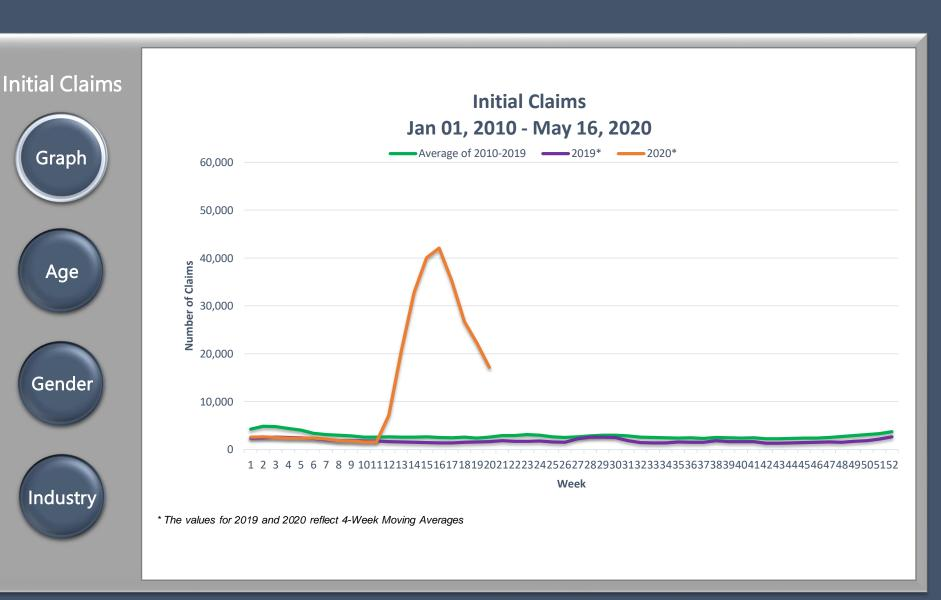
Overview

Claims by County

**Initial Claims** 

**Continued Claims** 

**Trust Fund** 





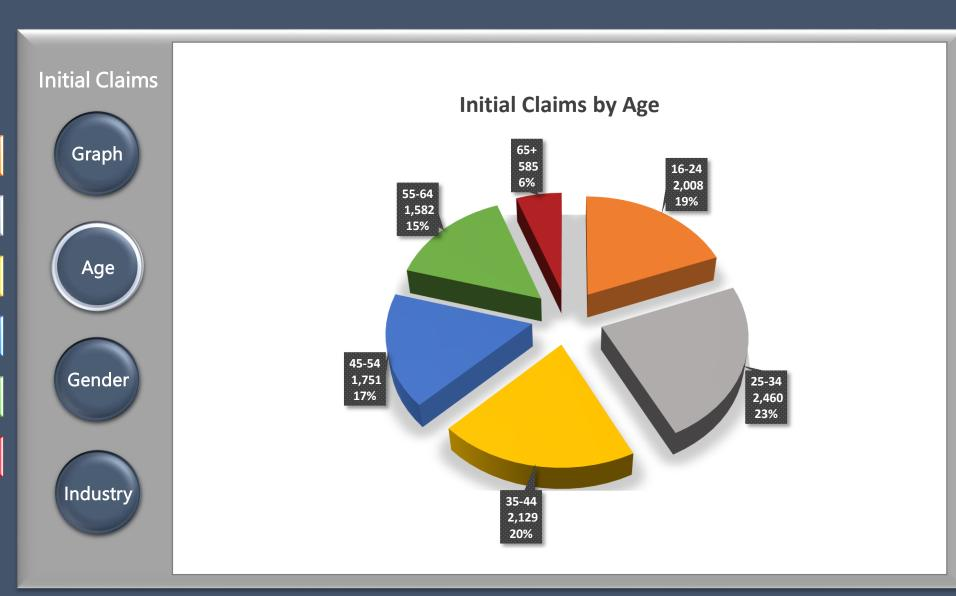
Overview

Claims by County

Initial Claims

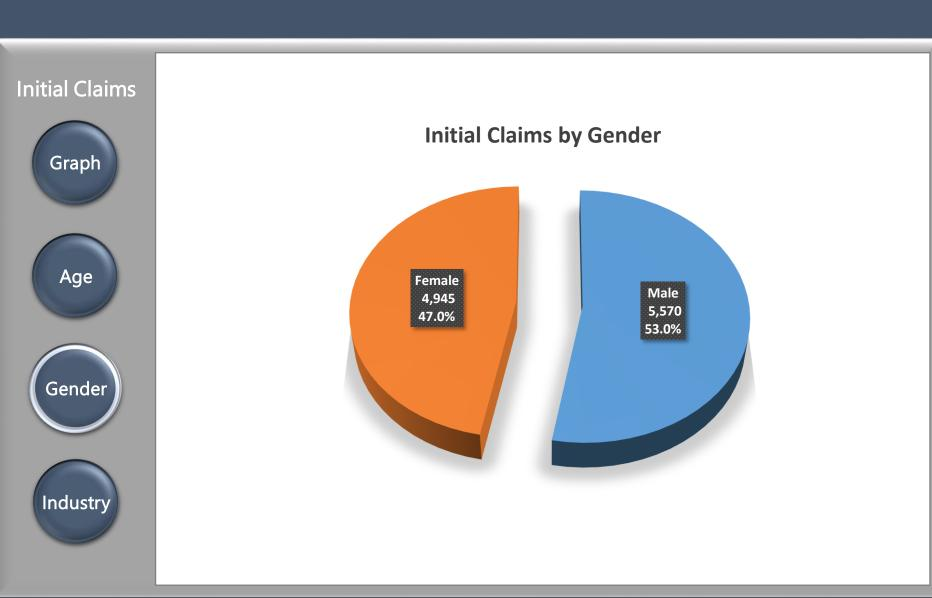
Continued Claims

**Trust Fund** 





Claims by County
Initial Claims
Continued Claims
Trust Fund
Contributions





Overview

Claims by County

Initial Claims

Continued Claims

**Trust Fund** 

Contributions

Initial Claims









Initial Claims by Industry May 16, 2020						
Industry Title	Initial Claims	Percent of Total Initial Claims				
Manufacturing	2,495	23.7%				
Accommodation and Food Services	1,169	11.1%				
Health Care and Social Assistance	1,085	10.3%				
Retail Trade	976	9.3%				
Administrative and Waste Services	916	8.7%				
Other Services (except Public Administration)	691	6.6%				
Construction	554	5.3%				
Educational Services	442	4.2%				
Professional, Scientific, and Technical Services	421	4.0%				
Transportation and Warehousing	392	3.7%				
Wholesale Trade	301	2.9%				
Public Administration	263	2.5%				
Real Estate and Rental and Leasing	195	1.9%				
Arts, Entertainment and Recreation	189	1.8%				
Finance and Insurance	132	1.3%				
Information	109	1.0%				
Mining	92	0.9%				
Agriculture	63	0.6%				
Management of Companies and Enterprises	23	0.2%				
Utilities	7	0.1%				



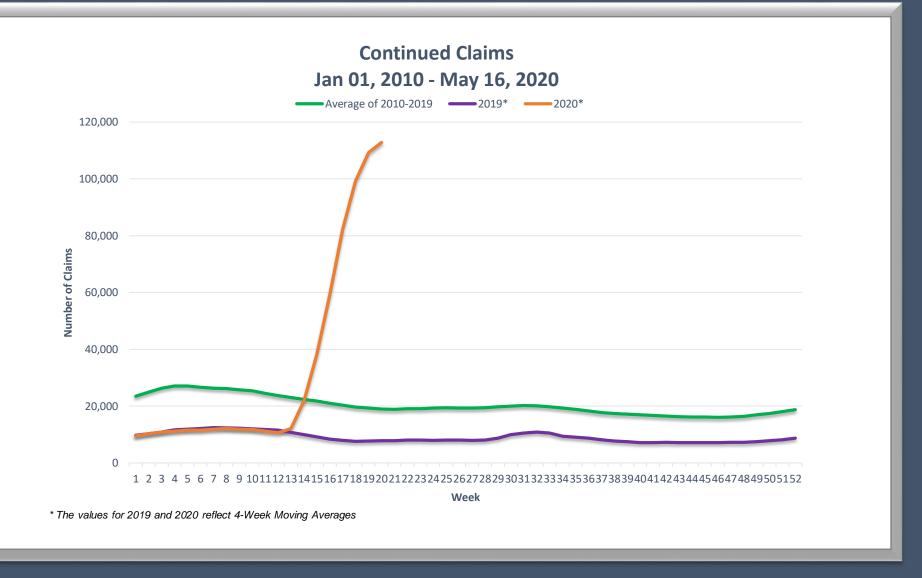
Overview

Claims by County

**Initial Claims** 

Continued Claims

**Trust Fund** 





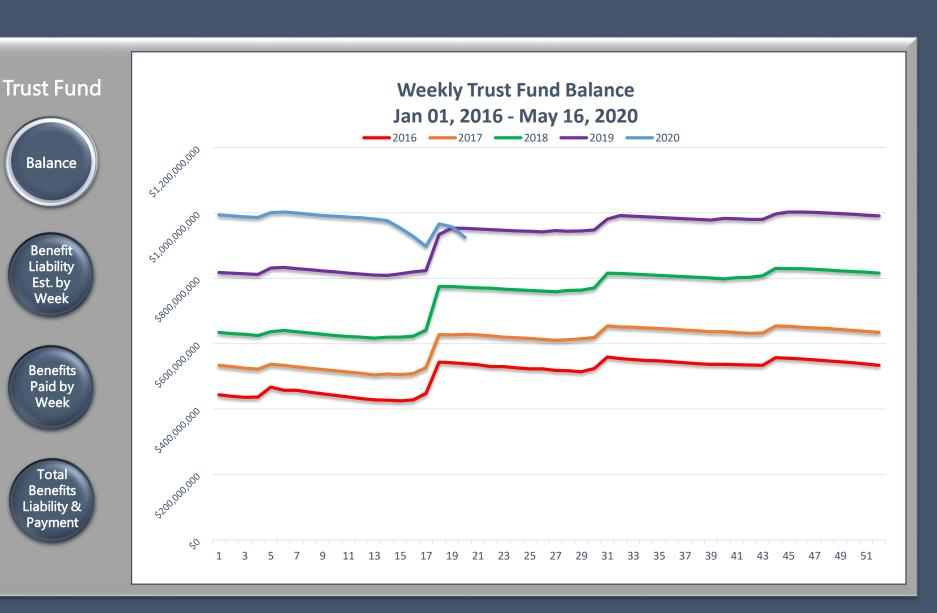
Overview

Claims by County

**Initial Claims** 

Continued Claims

Trust Fund





Overview

Claims by County

**Initial Claims** 

Continued Claims

Trust Fund

Contributions

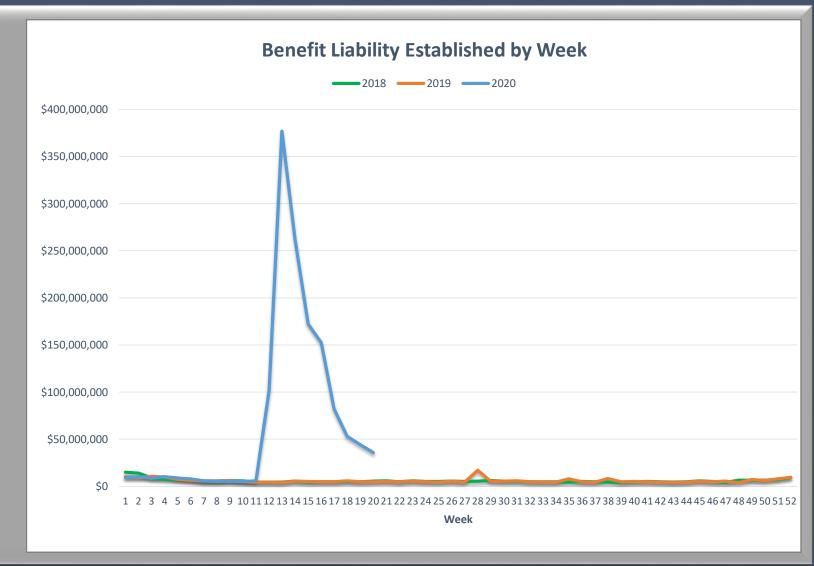


Balance

Benefit Liability Est. by Week

> Benefits Paid by Week

Total Benefits Liability & Payment





Overview

Claims by County

**Initial Claims** 

Continued Claims

Trust Fund

Contributions

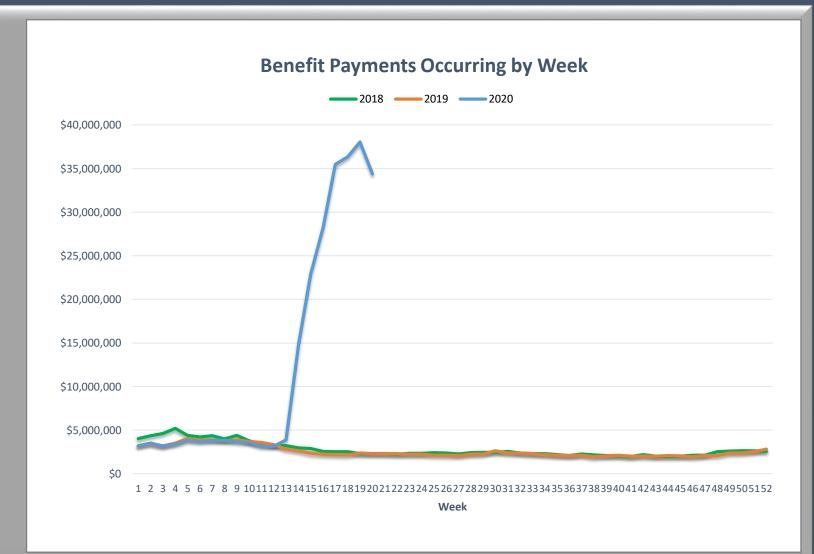


Balance

Benefit Liability Est. by Week

Benefits Paid by Week

Total Benefits Liability & Payment





Overview

Claims by County

**Initial Claims** 

**Continued Claims** 

Trust Fund

Contributions

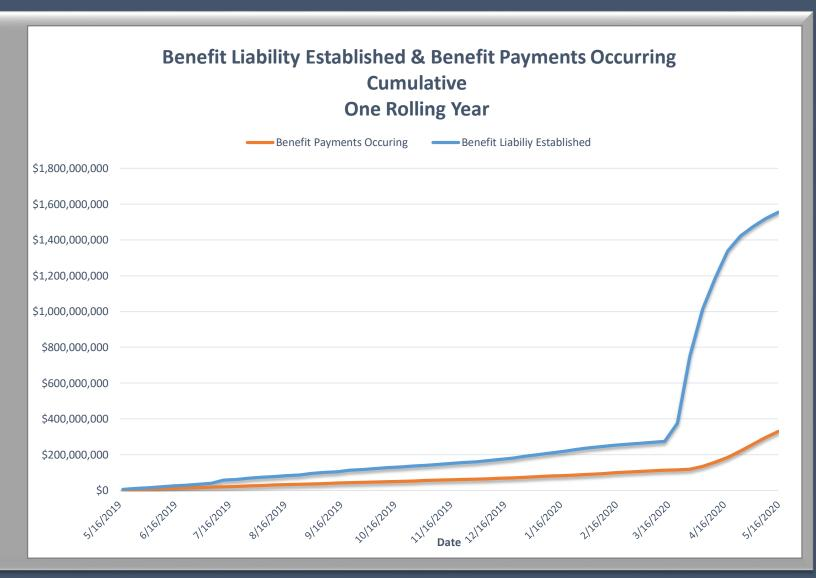


Balance

Benefit Liability Est. by Week

Benefits Paid by Week

Total Benefits Liability & Payment





Overview

Claims by County

Initial Claims

Continued Claims

**Trust Fund** 

Contributions

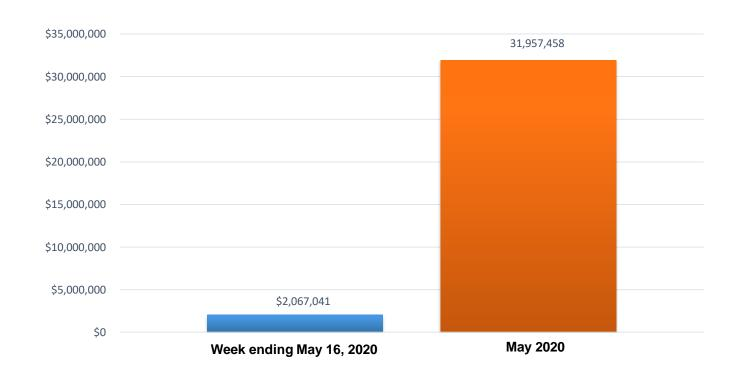




Month & Last Year



#### Contributions Current Week & Month-To-Date





Overview

Claims by County

**Initial Claims** 

Continued Claims

**Trust Fund** 

Contributions

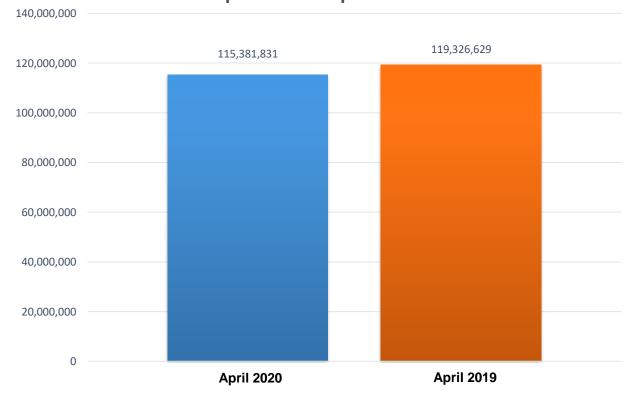


Week & MTD



YTD & Last YTD

#### Contributions April 2020 & April 2019





Overview

Claims by County

**Initial Claims** 

Continued Claims

**Trust Fund** 

