# REAL ESTATE APPRAISAL BOARD

FY 2022 – FY 2025 BUDGET ANALYSIS

					I	FIGURE 1								
BUDGET OVERVIEW, FY 2022 – FY 2025														
		Actual		Agency		Governor		Agency		Sovernor		Agency		Governor
		Y 2022		FY 2023	F	FY 2023		FY 2024	F	Y 2024	F	FY 2025	F	FY 2025
Operating Expenditures														
State General Fund Federal Funds	\$	-	\$	-	\$	-	\$	-	\$	-	\$	-	\$	-
All Other Funds		333,621		353,175		353,175		357,227		357,227		362,805		362,805
Subtotal	\$	333,621	\$	353,175	\$	353,175	\$	357,227	\$	357,227	\$	362,805	\$	362,805
Capital Improvements:														
State General Fund	\$	-	\$	-	\$	-	\$	-	\$	-	\$	-	\$	-
Federal Funds		-		-		-		-		-		-		-
All Other Funds		-		-		-		-		-		-		
Subtotal	\$	-	\$	-	\$	-	\$	-	\$	-	\$	-	\$	-
TOTAL	\$	333,621	\$	353,175	\$	353,175	\$	357,227	\$	357,227	\$	362,805	\$	362,805
Percentage Change:														
State General Fund		%		%		%		%		%		%		%
All Funds		24.1 %		5.9 %		5.9 %		1.1 %		1.1 %		1.6 %		1.6 %
FTE Positions		2.0		2.0		2.0		2.0		2.0		2.0		2.0

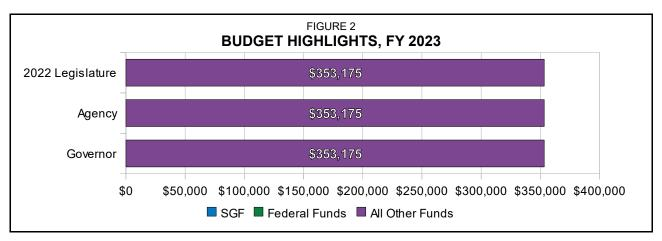
For purposes of this analysis, full-time equivalent (FTE) positions include non-FTE permanent unclassified positions but continue to exclude temporary employees. FTE positions reflect permanent state positions equating to a 40-hour work week.

The Real Estate Appraisal Board's mission is to protect consumers of real estate services provided by its licensees by assuring that the licensees are sufficiently trained and tested to assure competency and independent judgment. In addition, the Board protects the public interest by enforcing both federal and state laws to assure that its licensees act in accordance with professional standards and ethics. These responsibilities are accomplished through a variety of efforts including testing of potential licensees, pre-license and continuing education requirements, investigation of complaints, and disciplinary action taken against licensees as warranted.

The Board, governed by KSA 58-4101 *et seq.* and KSA 58-4701 *et seq.*, is composed of seven members who are appointed to staggered three-year terms by the Governor. At least one member must represent the general public, at least two members must represent financial institutions, and at lease three members must be licensed real estate appraisers.

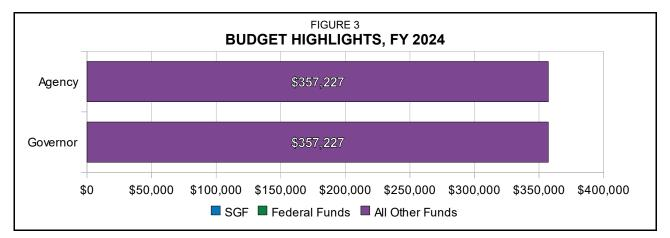
#### EXECUTIVE SUMMARY

The 2022 Legislature approved a budget of \$353,175 all from special revenue funds, in expenditures and 2.0 FTE positions for the Real Estate Appraisal Board in FY 2023.



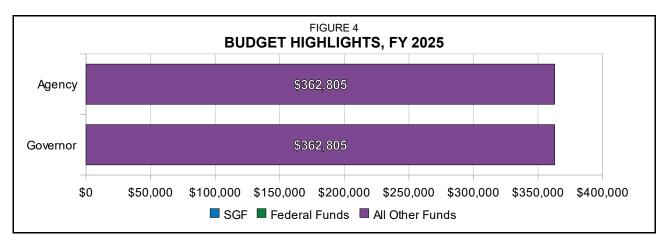
The **agency** submits a revised estimate of \$353,175, all from special revenue funds, in expenditures and 2.0 FTE positions in FY 2023. This is the same as the approved amount from the 2022 Legislature.

The **Governor** concurs with the agency's FY 2023 revised estimate.



The **agency** requests \$357,227, all from special revenue funds, and 2.0 FTE positions for FY 2024. This is an increase of \$4,052, or 1.1 percent, above the FY 2023 revised estimate. There is an increase of \$1,038, or 0.5 percent, in salaries and wages mainly due to employer contributions for group health insurance and an increase of \$2,514, or 1.6 percent, in contractual services for increased expenditures for travel, rent, and computer expenditures.

The Governor concurs with the agency's FY 2024 request.



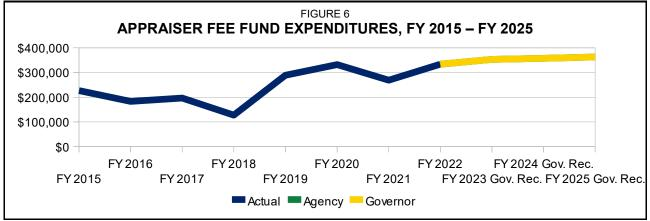
The **agency** requests \$362,805, all from special revenue funds, and 2.0 FTE positions for FY 2025. This is an increase of \$5,578, or 1.6 percent, above the FY 2024 request. The request includes a decrease of \$372, or 0.2 percent, in salaries and wages and an increase of \$5,950, or 3.8 percent, in contractual services for increased expenditures for travel, rent, and computer expenditures.

The Governor concurs with the agency's FY 2025 request.

# **EXPENDITURES AND FINANCING**

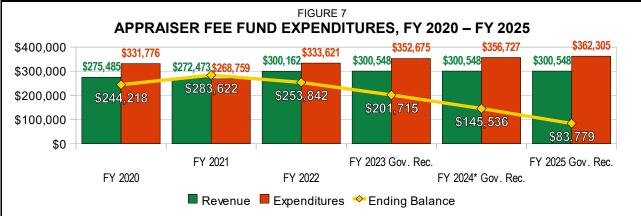
FIGURE 5 BUDGET SUMMARY BY CATEGORY OF EXPENDITURE, FY 2022 – FY 2025															
BUDGET S										•					
		Actual	Agency			Governor		Agency		Governor		Agency		Governor	
Cotogony of Expanditur		Y 2022		FY 2023		-Y 2023		FY 2024		Y 2024	1	FY 2025		-Y 2025	
Category of Expenditur	e:	100 050	ሱ	404 000	ሱ	404 000	ሱ	105 077	ሱ	405 077	¢	105 505	ሱ	105 505	
Salaries and Wages	Ф	190,650	\$	194,839	Ф	194,839	Ф	195,877	\$	195,877	ф	195,505	\$	195,505	
Contractual Services		139,972		154,836		154,836		157,350		157,350		163,300		163,300	
Commodities		2,999		3,500		3,500		4,000		4,000		4,000		4,000	
Capital Outlay		-		-		-		-		-		-		-	
Debt Service Interest	_	-	<u>_</u>	-	_	-	_	-	_	-	_	-		-	
Subtotal	\$	333,621	\$	353,175	\$	353,175	\$	357,227	\$	357,227	\$	362,805	\$	362,805	
Aid to Local Units		-		-		-		-		-		-		-	
Other Assistance		-	-	-	_	-		-	_	-		-	_	-	
Subtotal–Operating	\$	333,621	\$	353,175	\$	353,175	\$	357,227	\$	357,227	\$	362,805	\$	362,805	
Capital Improvements		-		-		-		-		-		-		-	
Debt Service Principal	_	-	-	-	-	-	_	-		-	-	-	-	-	
TOTAL	\$	333,621	\$	353,175	\$	353,175	\$	357,227	\$	357,227	\$	362,805	\$	362,805	
Financing:															
State General Fund	\$	-	\$	-	\$	-	\$	-	\$	-	\$	-	\$	-	
Special Revenue Fund	Ψ	333,621	Ψ	353,175	Ψ	353,175	Ψ	357,227	Ψ	357,227	Ψ	362,805	Ψ	362,805	
Federal Funds				-		-									
All Other Funds		-		-		-		-		-		-		-	
TOTAL	\$	333,621	\$	353,175	\$	353,175	\$	357,227	\$	357,227	\$	362,805	\$	362,805	
FTE Positions		2.0		2.0		2.0		2.0		2.0		2.0		2.0	

### **APPRAISER FEE FUND**



The Appraiser Fee Fund is the primary receipting and expenditure fund of the commission. The fund is where all license, application, and other fees are deposited (per KSA 58-4107). The revenue received provides financing for all agency operations, with 90.0 percent being retained by the agency and 10.0 percent being deposited into the State General Fund (SGF).

### APPRAISER FEE FUND



For FY 2024, the lowest month ending balance for the Appraiser Fee Fund will occur in September with a balance of \$177,288.

The Appraiser Fee Fund receives fees in the amounts noted within the following fee table.

FIGURE 8 LICENSE FEES, FY 2023										
License	Current Fee	Statutory Limit	Authority							
Application for Certification and Licensure	\$ 50	\$ 50	KSA 58-4107							
Original Certification and Licensure	225	300	KSA 58-4107							
Annual Renewal	150	300	KSA 58-4107							
Late Renewal Fee	50	50	KSA 58-4107							
Certification Letter	10	25	KSA 58-4107							
New Continuing Education Course Approval	50	100	KSA 58-4107							
New Pre-licensing Course Approval	100	100	KSA 58-4107							
Renewal of Courses	25	25	KSA 58-4107							
Approval and Renewal of all Appraisal Qualifications	10	25	KSA 58-4107							
Reinstatement of License Fee	50	50	KSA 58-4107							
Temporary Practice Permit	50	50	KSA 58-4107							
Appraisal Management Company Registration	1,500	3,500	KSA 58-4708							
Appraisal Management Company Renewal Fee	900	3,500	KSA 58-4708							
Appraisal Management Company Late Fee	100	500	KSA 58-4708							

# FY 2023 ANALYSIS

FIGURE 9 SUMMARY OF BUDGET REQUEST, FY 2023											
SGF		Spec	ial Revenue Funds		All Funds	FTE					
\$	-	\$	353,175 -	\$	353,175 -	2.0					
\$	-	\$	353,175	\$	353,175	2.0					
<u>\$</u> \$	-	\$ \$		\$ \$		 2.0					
<u>e</u>	-		353,175		353,175	  2.0					
	F BUDGET F SGF \$ \$	F BUDGET REQ SGF \$ - \$ - \$ -	F BUDGET REQUES SGF \$ - \$ \$ - \$	F BUDGET REQUEST, FY 2023           Special Revenue           SGF         Funds           \$         -         \$         353,175           \$         -         \$         353,175           \$         -         \$         353,175           \$         -         \$         353,175           \$         -         \$         353,175           \$         -         \$         353,175           \$         -         \$         353,175           \$         -         \$         353,175           \$         -         \$         353,175           \$         -         \$         353,175           \$         -         \$         353,175           \$         -         \$         353,175	F BUDGET REQUEST, FY 2023         Special Revenue       Special Revenue         \$GF       Funds         \$\$       -       \$\$         \$\$       -       \$\$         \$\$       -       \$\$         \$\$       -       \$\$         \$\$       -       \$\$         \$\$       -       \$\$         \$\$       -       \$\$         \$\$       -       \$\$         \$\$       -       \$\$         \$\$       -       \$\$         \$\$       -       \$\$         \$\$       -       \$\$         \$\$       -       \$\$         \$\$       -       \$\$         \$\$       -       \$\$         \$\$       -       \$\$         \$\$       -       \$\$         \$\$       -       \$\$         \$\$       -       \$\$	F BUDGET REQUEST, FY 2023         Special Revenue       All Funds         SGF       Funds       All Funds         \$       -       \$       353,175       \$       353,175         \$       -       \$       353,175       \$       353,175         \$       -       \$       353,175       \$       353,175         \$       -       \$       353,175       \$       353,175         \$       -       \$       353,175       \$       353,175         \$       -       \$       353,175       \$       353,175 $\frac{1}{2}$ -       \$       353,175       \$       353,175 $\frac{1}{2}$ -       \$       353,175       \$       353,175					

#### LEGISLATIVE APPROVED

Subsequent to the 2022 Session, no adjustments were made to the \$353,175 appropriated to the Real Estate Appraisal Board for FY 2023.

1. **NO CHANGES.** There were no changes to the approved amount.

### AGENCY ESTIMATE

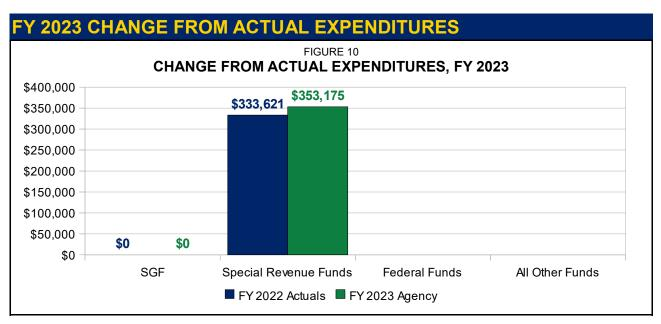
The **agency** submits a revised estimate of \$353,175, all from special revenue funds, and 2.0 FTE positions in FY 2023. This is the same as the approved amount from the 2022 Legislature.

2. NO CHANGES. There were no changes to the approved amount.

#### **GOVERNOR'S RECOMMENDATION**

The **Governor** concurs with the agency's FY 2023 revised estimate.

3. **NO CHANGES.** The Governor does not recommend any changes to the agency's FY 2023 revised estimate.



The **agency** estimates revised expenditures of \$353,175, all from special revenue funds, in FY 2023. This is an increase of \$19,554, or 5.9 percent, above the FY 2022 actual amount. The increase is mainly due to an increase in salaries and wages of \$4,189 for fringe benefits and in contractual services of \$14,864 for increased costs associated with travel, attorneys fees, and other fees.

# FY 2024 ANALYSIS

FIGURE 11 SUMMARY OF BUDGET REQUEST, FY 2024											
	5	GF	Spec	cial Revenue Funds		All Funds	FTE				
Agency Revised Estimate, FY 2023:	\$	-	\$	353,175	\$	353,175	2.0				
Agency Request: 1. All Other Adjustments Subtotal–Agency Request	\$	-	\$	<u>4,052</u> 357,227	\$	4,052	2.0				
Governor's Recommendation: 2. No Changes Subtotal–Agency Revised Estimate	\$	-	\$	-	\$	-					
TOTAL	\$	-	\$	357,227	\$	357,227	2.0				

### AGENCY REQUEST

The **agency** requests \$357,227, all from special revenue funds, in expenditures and 2.0 FTE positions for FY 2024. This is an increase of \$4,052, or 1.1 percent, above the FY 2023 revised estimate.

1. ALL OTHER ADJUSTMENTS. The request includes an increase of \$1,038, or 0.5 percent, in salaries and wages mainly due to employer contributions for group health insurance and \$2,514, or 1.6 percent, in contractual services for increased expenditures for travel, rent, and computer expenditures.

### **GOVERNOR'S RECOMMENDATION**

The **Governor** concurs with the agency's FY 2024 request.

2. **NO CHANGES.** The Governor does not recommend any changes to the agency's FY 2024 request.

## **FY 2025 ANALYSIS**

FIGURE 12 SUMMARY OF BUDGET REQUEST, FY 2025											
		SGF	Special Revenue Funds			All Funds	FTE				
Agency Request, FY 2024:	\$	-	\$	357,227	\$	357,227	2.0				
Agency Request: 1. All Other Adjustments Subtotal–Agency Request	\$	<u>-</u> -	\$	<u>5,578</u> 362,805	\$	<u>5,578</u> 362,805	2.0				
Governor's Recommendation: 2. No Changes Subtotal–Agency Revised Estimate	\$	-	\$	-	\$	-					
TOTAL	\$	-	\$	362,805	\$	362,805	2.0				

### AGENCY REQUEST

The **agency** requests \$362,805, all from special revenue funds, in expenditures and 2.0 FTE positions for FY 2025. This is an increase of \$5,578, or 1.6 percent, above the FY 2024 request.

1. **ALL OTHER ADJUSTMENTS.** The request includes a decrease of \$372, or 0.2 percent, in salaries and wages and an increase of \$5,950, or 3.8 percent, in contractual services for increased expenditures for travel, rent, and computer expenditures.

#### **GOVERNOR'S RECOMMENDATION**

The **Governor** concurs with the agency's FY 2025 request.

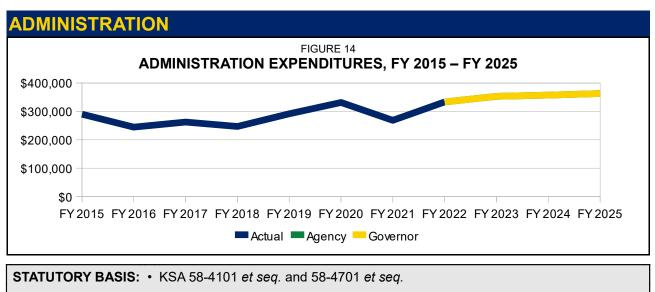
2. NO CHANGES. The Governor does not recommend any changes to the FY 2025 request.

# **PROGRAM AND PERFORMANCE MEASURES OVERVIEW**

EXPEND	FIGURE 13 EXPENDITURES AND FTE POSITIONS BY PROGRAM, FY 2022 – FY 2025													
		Actual		Agency	0	Governor		Agency	Ģ	Governor		Agency	Gover	nor
Programs	F	Y 2022	Ē	Y 2023		FY 2023		FY 2024	Ē	FY 2024		TY 2025	FY 20	25
Expenditures: Administration	\$	333,621	\$	353,175	\$	353,175	\$	357,227	\$	357,227	\$	362,805	362	,805
FTE Positions: Administration		2.0		2.0		2.0		2.0		2.0		2.0		2.0

### PERFORMANCE MEASURES

The 2016 Legislature passed HB 2739, which outlined a three-year process for state agencies to develop and implement a system of performance budgeting using outcome measures to evaluate program effectiveness.



**PROGRAM GOALS:** • Maintain and/or process any changes to statutes or regulations to ensure that the Kansas Appraisal Program is in compliance with the Appraisal Subcommittee (ASC) requirements.

- Continue to work diligently to get complaints processed in the one-year time frame mandated by the Appraisal Subcommittee (ASC) of The Appraisal Foundation.
- Complete the transition to the new database and work with appraisers, appraisal management companies (AMCs), and education providers to assist them in using it.
- Continue to maintain excellent reviews conducted by the ASC.

The Administration program is the agency's only budgetary program. It is responsible for the licensure, education, and compliance of the certified and licensed persons who conduct real property appraisals in Kansas.

	EICUI										
FIGURE 15 ADMINISTRATION, PERFORMANCE MEASURES											
	Actual FY 2021	Actual FY 2022	Actual 3-Year Avg.	Target FY 2023	Target FY 2024						
Outcome Measure:											
<ol> <li>AARO Meetings and Webinars*</li> </ol>	-	8		12	8						
2. Number of Staff and Board Members Attending	-	6		6	7						
Conferences and Webinars*											
<ol> <li>Regulations Changed or New Statutes*</li> </ol>	-	100 %		100 %	100 %						
<ol><li>Complaints Received</li></ol>	20	19	20	24	24						
5. Complaints Settled in 3-6 Months*	9	6		9	9						
6. Complaints Settled in 6-9 Months*	7	10		11	11						
<ol> <li>Complaints Settled in 9-12 Months*</li> </ol>	4	3		4	4						
8. Number of AMC Renewals Mailed Out*	-	116		116	116						
Output Measure:											
<ol> <li>Statutes and Regulation Compliance*</li> </ol>	100 %	100 %	100 %	100 %	100 %						
10. Complaints Processed Timely*	100 %	100 %	100 %	100 %	100 %						
11. All Renewals Sent Out by Mail*		100 %		100 %	100 %						
12. ASC Reviews Compliance*		100 %		100 %	100 %						

	Actual	Actual	Governor	Governor
Financing	FY 2021	FY 2022	FY 2023	FY 2024
SGF	\$ -	\$ -	\$ -	\$ -
Federal Funds	-	-	-	-
All Other Funds	268,759	333,621	353,175	357,227
TOTAL	\$ 268,759	\$ 333,618	\$ 353,175	\$ 357,227
Percentage Change:				
SGF	%	%	%	%
All Funds	(19.0) %	24.1 %	5.9 %	1.1 %
FTE Positions	2.0	2.0	2.0	2.0

\*The Governor's Office does not utilize this measure for evaluation purposes.